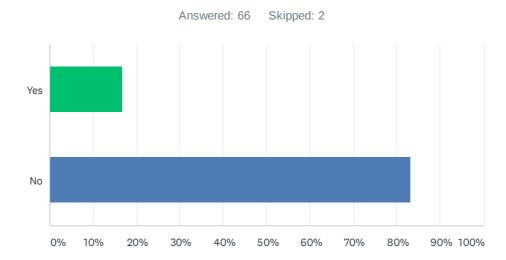
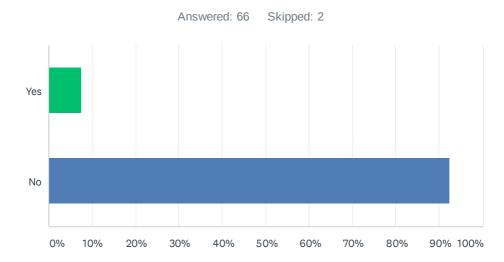
Q3 Do you enter your home/business via the alleyway?



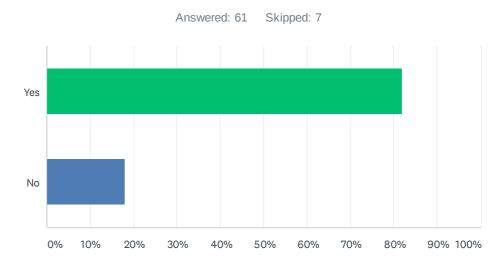
ANSWER CHOICES	RESPONSES	
Yes	16.67%	11
No	83.33%	55
TOTAL		66

Q4 Do you object to the closure of the passageway/highway?



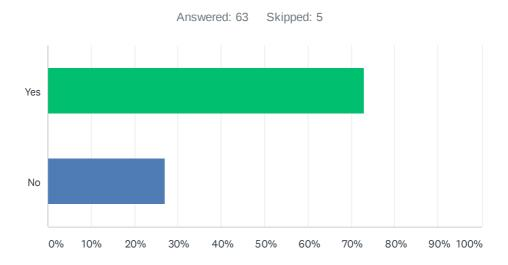
ANSWER CHOICES	RESPONSES	
Yes	7.58%	5
No	92.42%	61
TOTAL		66

Q5 Would you be prepared to use an alternative route?



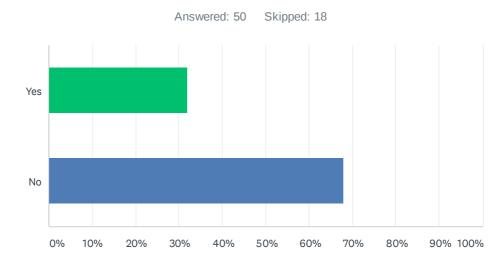
ANSWER CHOICES	RESPONSES	
Yes	81.97%	50
No	18.03%	11
TOTAL		61

Q6 Has your home/business been subjected to any criminal act or antisocial behaviour?



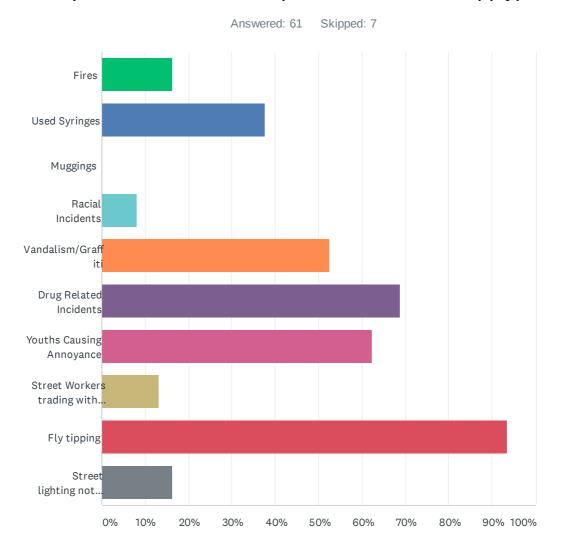
ANSWER CHOICES	RESPONSES	
Yes	73.02%	46
No	26.98%	17
TOTAL		63

Q7 Was this reported to police?



ANSWER CHOICES	RESPONSES	
Yes	32.00%	16
No	68.00%	34
TOTAL		50

Q8 Has any member of your household/staff been the victim of or witness to any of the following incidents within your alleyway during previous 12 months? (Please tick all that apply)



ANSWER CHOICES	RESPONSES	
Fires	16.39%	10
Used Syringes	37.70%	23
Muggings	0.00%	0
Racial Incidents	8.20%	5
Vandalism/Graffiti	52.46%	32
Drug Related Incidents	68.85%	42
Youths Causing Annoyance	62.30%	38
Street Workers trading within alley	13.11%	8
Fly tipping	93.44%	57
Street lighting not working	16.39%	10
Total Respondents: 61		