



# Gender Pay Gap Report Workforce Data Snapshot at March 2023 Published March 2024











## Gender Pay Gap Report at March 2023

Wirral Council is required by law (The Equality Act 2010 (Specific Duties and Public Authorities) Regulations 2017) to publish an annual gender pay gap report.

#### What is a gender pay gap?

The gender pay gap shows the average difference between the earnings of women and men. It has a number of contributory factors, most of which are more about the kinds of industries and jobs open to women than about the ways in which men and women are paid.

Having a gender pay gap is not unlawful and does not mean the Council is discriminating against women. A gender pay gap is not solely the result of pay practices. It is about much broader influences. Gender pay gaps are the outcome of economic, cultural, societal and educational factors.

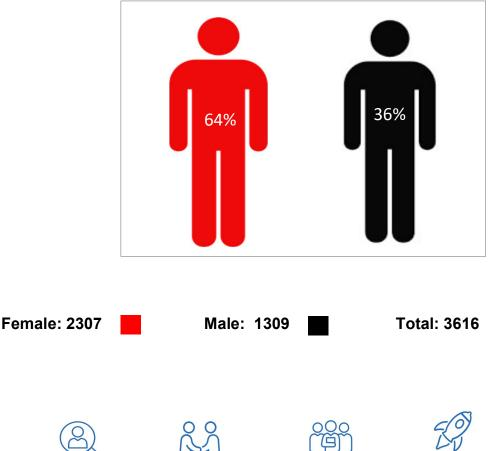
Gender pay is not about equal pay. Unequal pay means that individual women and men are not getting equal pay for doing equal work.

#### **Reporting Requirements**

This report is in relation to a snapshot of the workforce in scope as at 31<sup>st</sup> March 2023 in line with the legislative reporting requirements. The scope of the Council's report includes all employees (excluding schools) who are in receipt of base pay and allowances at this date.

The Council must report on and publish the mean and median pay gaps and pay guartiles.

#### The Council's workforce is predominantly female:



CUSTOMER



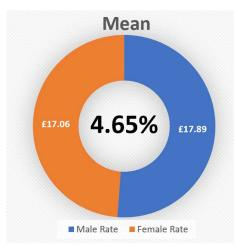




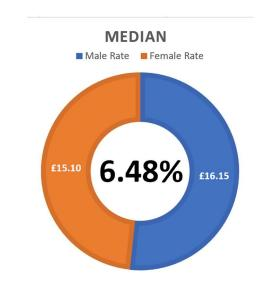
## The Gender Pay Gap for Wirral Council is:

| Gender Gap                  | %    | Male Rate | Female Rate | Council Rate |
|-----------------------------|------|-----------|-------------|--------------|
| The mean gender pay gap     | 4.65 | £17.89    | £17.06      | £17.48       |
| The median gender pay gap   | 6.48 | £16.15    | £15.10      | £15.60       |
| The mean gender bonus gap   | 0    | N/A       | N/A         | N/A          |
| The median gender bonus gap | 0    | N/A       | N/A         | N/A          |

The **mean** gender pay gap is the average gap across all staff in scope. On average men earn 4.65% more than women.



The **median** gender pay gap is the middle rate of all hourly rates in scope. The mid-rate for men is 6.48% higher than that of women.











## The 2022 and 2023 pay quartiles by gender:



Quartile Yearly Comparison

Quartiles are defined by dividing the workforce into 4 equal sized groups, then split by gender.

The figures set out above have been calculated using the standard methodologies used in the Equality Act 2010 (Gender Pay Gap Information) Regulations 2017.

#### Comparison with Wirral Council's 2022 Gender Pay Gap

The mean gender pay gap (GPG) of 2023 has increased marginally from 4.47% in 2022 to 4.65%, whilst the median GPG has also increased from 5.01% to 6.48%.

The gender profile remained steady for the sixth consecutive year. There were no significant shifts in the quartile profiles. The transfer of employees from Wirral Evolutions back into the Council in October 2022 did have a slight impact causing an increase in the number of females in the lower quartile (1.23%) and mid lower quartile (0.44%).

However, there continues to be an upward trend for females working full time: the percentage of females working full time has increased from 34.7% in 2022 to 35.3% in 2023. The flexibility of hybrid working is likely a contributing factor to this trend.

Of the new employees joining Wirral in 22/23, 62% were female, 30% of which joined on a part-time basis. Only 25% of the male new starters joined on a part-time basis.









## What are the contributing factors to Wirral Council's Gender Pay Gap?

### **Workforce Gender Profile**

The gender profile of Wirral Council employees being paid in March 2023 was virtually unchanged from 2022 with a predominantly female workforce, 64% female and 36% male.

Across the UK economy as a whole, men are more likely than women to be in senior roles (especially very senior roles at the top of organisations). In Wirral, the top quartile roles are occupied by more women (59%) than men (41%), however there are also a higher number of women (70.7%) than men (29.3%) in the lower quartile.

The gender profile of senior managers paid in March 2023 increased slightly for females: March 2022, 60%, to 62%, March 2023, and decreased slightly for males: March 2022, 40%, to March 2023, 38%.

#### **Working Arrangements**

Wirral has a variety of flexible work options, e.g. full-time, part-time, term-time, seasonal, providing a number of working arrangements for individuals to choose from that fit into their work-life balance.

It is acknowledged that females are traditionally viewed as the primary carers meaning that whilst these opportunities are available to everyone employed, these employment options still tend to attract and retain more women than men.

Since Wirral has a number of roles falling into the lower quartile with reduced work hours to accommodate work-life balance arrangements, this influences the higher proportion of women in lower quartile job roles. Of the lower quartile figure, 70.69% are female compared to 29.31% males.



#### 2023 Part-Time v Full-Time









Wirral also has a significantly higher number of women working term time or reduced working weeks compared with men. Based on the definition of the calculation of the rate of pay, this reduces the hourly rate and therefore has an impact on the pay gap.

|        | Term Time |       |  |
|--------|-----------|-------|--|
| Gender | 2022      | 2023  |  |
| Female | 9.2%      | 8.8%  |  |
| Male   | 2.7%      | 2.83% |  |

## **Premium Payments**

Premium payments include enhanced rates for unsocial hours and weekend working. These are contractual and are generally paid to lower paid employees thus enhancing their rate. There has been a decrease in the percentage of females paid these enhancements, from 11.7% in March 2022 to 10.45% in March 2023. However, the percentage of males also decreased from 16.2% in March 2022 to 14.9% in March 2023. The decrease of both females and males receiving premium payments is mainly due to the reduction in the number of Leisure establishments.

## How does Wirral Council's gender pay gap compare with that of other organisations?

The vast majority of organisations have a gender pay gap, Wirral's gap continues to compare favourably to the national average and other public sector organisations.

|                             |                           | National Average *ASHE whole sector |       |       |  |
|-----------------------------|---------------------------|-------------------------------------|-------|-------|--|
|                             | Wirral<br>Council<br>2023 | 2023                                | 2022  | 2021  |  |
| Median<br>gender<br>pay gap | 6.48%                     | 14.3%                               | 14.4% | 15.4% |  |

\*Annual Survey of Hours and Earnings (ASHE) by the Office for National Statistics (ONS). Snapshot in April of the relevant year.

NB the 14.9% ONS figure published in 2022 was incorrect, they have now published the correct figure of 14.4%.









## Contributing factors that lessen Wirral's gap compared to the national picture are:

Wirral's adoption of the Foundation Living Wage has resulted in the lower quartile rates being comparatively higher than national rates.

It is acknowledged that females are traditionally viewed as the primary carers. Wirral has a range of flexible working arrangements, which have been refreshed during 2023, including hybrid working and policies such as work-life balance, family-friendly, the employment break scheme and well-being initiatives that support women with families to work and progress their careers.

The Council has a fair and equitable process to ensure that jobs of equal value are graded consistently, compared to the private sector where salary packages can be individually negotiated and pay can vary according to performance. In addition, the Council publishes a Pay Policy Statement annually to provide transparency with regard to the Council's approach to setting pay.

#### Summary

Wirral's 2023 median gender pay gap has increased from 5.01% to 6.48. The mean gender pay gap in 2023 has also increased slightly from 4.47% to 4.65%.

The gender profile remained steady for the fifth consecutive year. There were no notable percentage shifts across the quartiles, which saw a slight increase in the number of females in the lower quartile and positively an increase in the upper mid and upper quartiles. The percentage of full-time female workers increased for the second year from 34.68% to 35.29%.

In a time of continued significant change, the Council has developed and promoted a range of workforce strategies, including new ways of working, health and wellbeing initiatives, a refreshed People Strategy and the development of a Talent Strategy. The Talent Strategy has three themes, that when delivered together will help us attract, develop and retain talent so we - have the right people, with the right skills, attitudes and behaviours at the right time to meet our challenges and make the most of the opportunities we will face over the coming years. The strategy will contribute towards addressing the gender pay gap by recognising that talent is everywhere in the organisation and promoting an inclusive approach to talent development where, based on the needs of services, people will have equal opportunity to think, create, learn, grow, network, progress and thrive. We will continue to strengthen our workforce planning activity through the lens of our workforce profile, workforce monitoring and engagement with the workforce.

Aa a council we work closely with our established Staff Inclusion Forum and employee network groups who provide important feedback to us about general and specific issues and are instrumental in developing and implementing strategies to eliminate discrimination and promote equality of opportunity within the Council. Many of these groups have specific identification with protected characteristics but also a number relate to areas that impact different groups of the workforce ability to be at work such as our carers network, menopause groups etc.

Alongside our latest Gender Pay Gap Report, we have prioritised the publication of our Workforce Monitoring Report at the same time, which sets out how we will ensure equality and fairness for everyone who works for Wirral Council. It is important that we adopt the









rigour of our Gender Pay Gap Reporting to our wider equality objectives to ensure that all colleagues, no matter how they identify or what their circumstances are, experience fair treatment, pay and opportunities.

The Council acknowledges that future organisational change may impact on the profile of the workforce. As we deliver the Wirral Plan, supported by our People and Talent Strategy, we will monitor the impact of any change on our gender pay gap.

As a major anchor employer in the area, the Council recognises the importance of being a place leader for diversity, fairness and inclusion. As such the Council, as part of its Talent Strategy, is creating a range of talent pipelines that support, foster and grow a diverse and inclusive work environment, and help residents to access job opportunities at Wirral. The talent pipelines will support local job seekers who may face challenges getting into employment including unemployed residents, young people who are not in employment or education, care leavers and vulnerable groups such as individuals who are neurodiverse or have learning difficulties. The impact on the gender pay gap will be monitored as the talent pipelines develop.







